

An Actuarial Approach to Measuring Media Effectiveness

Adam Driussi





Presentation Outline

- The Media Market
- Case Study MortgageCo
 - Approach
 - Modelling Results
 - Model Applications
- Conclusions



Introduction

- Financial results of advertising spend are rarely measured with the same degree of rigour and science as other lines of expenditure
- Quite often, very little science is applied to the planning of media investments going forward



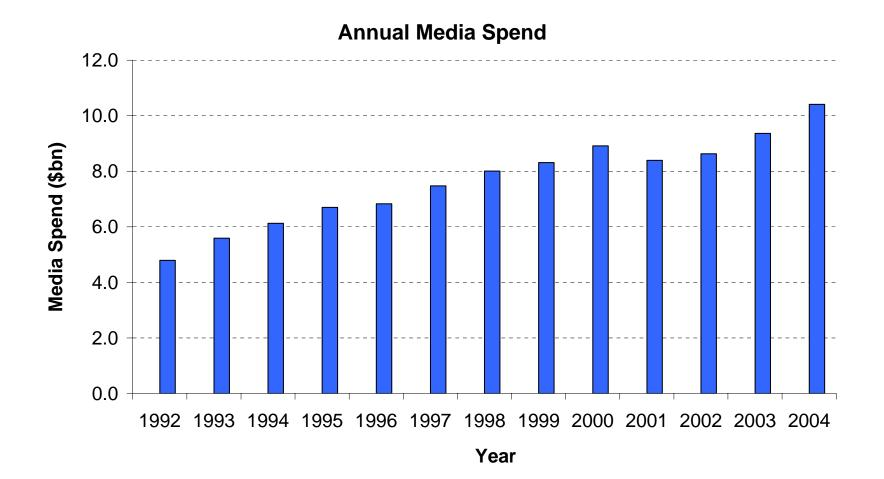
Introduction

"I know that half my advertising is wasted, I just don't know which half"

Lord Leverhulme

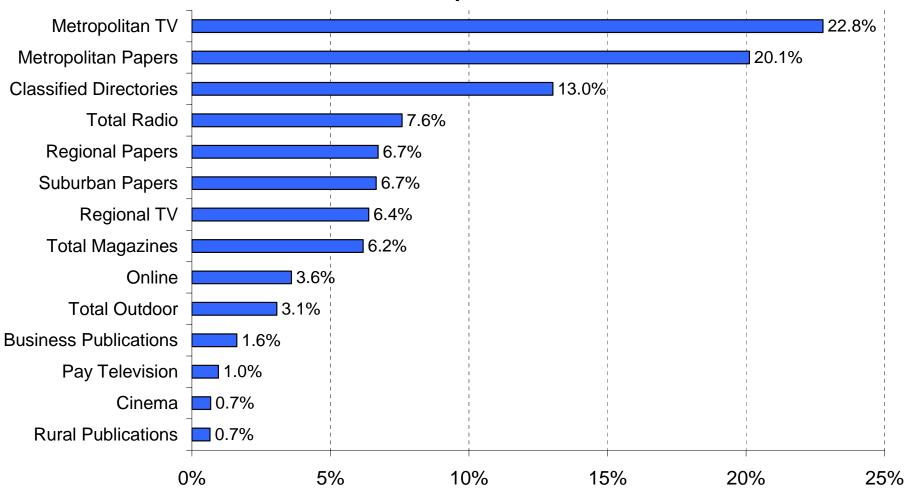


Australian companies spent over \$10.4bn on advertising in 2004





Dominated by television and press



Main Media Expenditure Share



Highest spending advertisers in 2004

Rank	Advertiser	Spend (\$m)	Key Products
1	Coles Myer	190-195	Myer, Coles, Kmart, Target, Officeworks, Liqourland
2	Nestle Australia / L'Oreal	100-105	Nescafe, L'Oreal, Garnier, Milo
3	Woolworths	95-100	Woolworths, Safeway, Big W, Dick Smith
4	Telstra	90-95	Telstra Shop, BigPond, Telstra Mobile
5	Commonwealth Government	90-95	Medicare, Violence Against Women, AEC, Medibank
6	Harvey Holdings	85-90	Harvey Norman, Domayne, Rebel Sports
7	Toyota	75-80	Toyota, Lexus, Daihatsu
8	Proctor & Gamble	60-65	Head & Shoulders, Pantene, Olay, Vicks
9	NSW Government	55-60	RTA, Tourism NSW, Lotteries, Water Corporation
10	General Motors Holden	55-60	Holden



Only 3 financial institutions make the Top 50...



\$40-45m and 25th overall



CommonwealthBank \$35-40m and 32nd overall



\$25-30m and 43rd overall



It is estimated that consumers see 10,000 advertising messages per day

- 99% of Australian homes have television
- Newspapers reach 84% of population
- Commercial radio reaches 78% of Australians each week
- The reach of magazines as an industry continues to increase
- 75% of Australians have internet access



Increasingly, marketers are being held accountable for their investments

- Advertisers across the board are seeking more robust data to support their spending decisions
- Numerous challenges involved for marketers
- Many existing media effectiveness models, however, suffer from a number of limitations



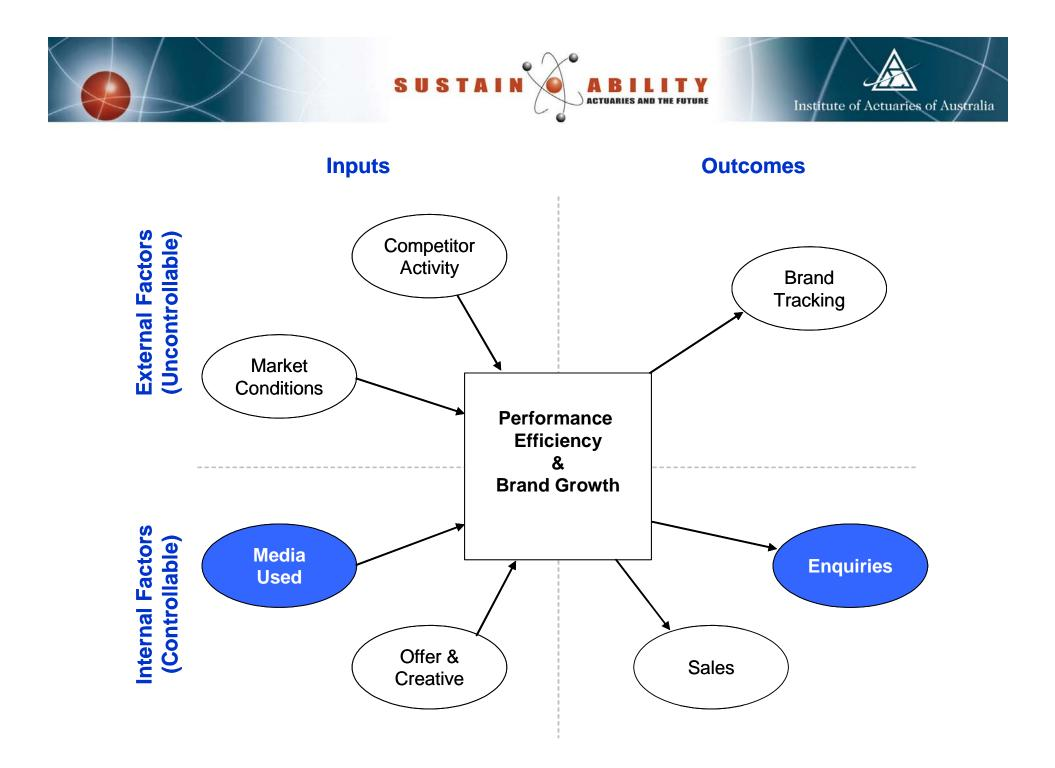
Limitations of existing media models

- Often based on subjective inputs
- Limited separation between brand building and response objectives
- Often no explicit relationship between cause and effect
- Many models focus predominantly on television
- Typically a limited feedback loop (or control cycle) to assess the on-going effectiveness of the model

• Typically offered by media agencies who are incentivised to maintain and grow media expenditure!

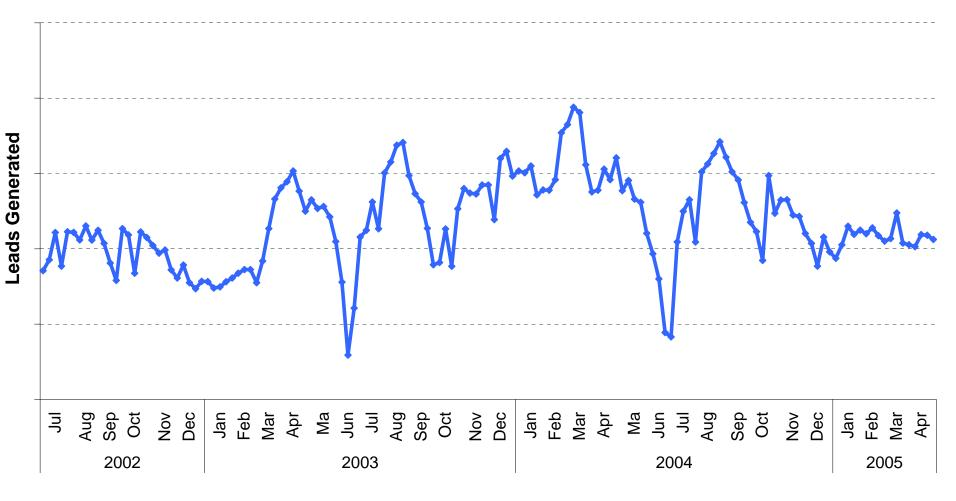


Case Study: MortgageCo





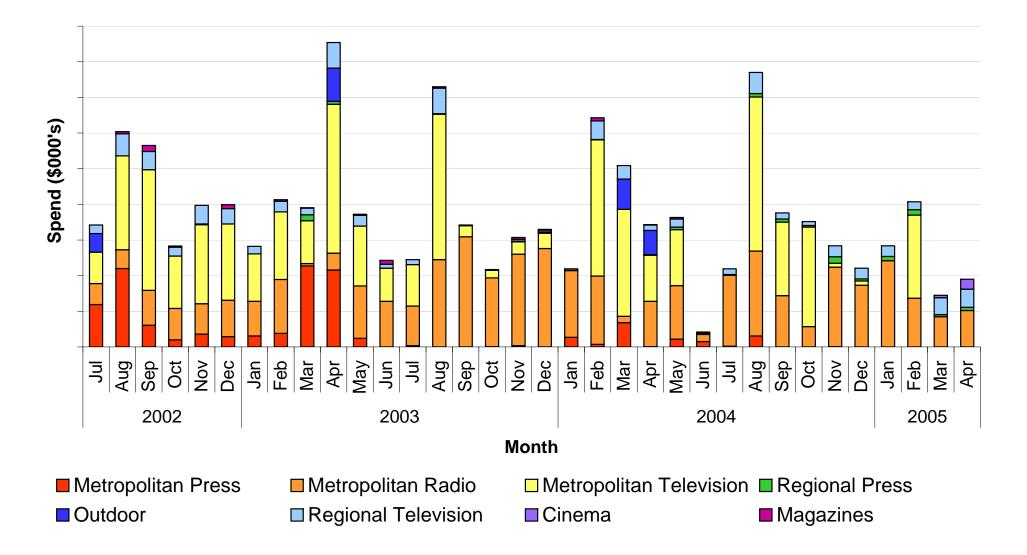
Historical leads generated by week



Week

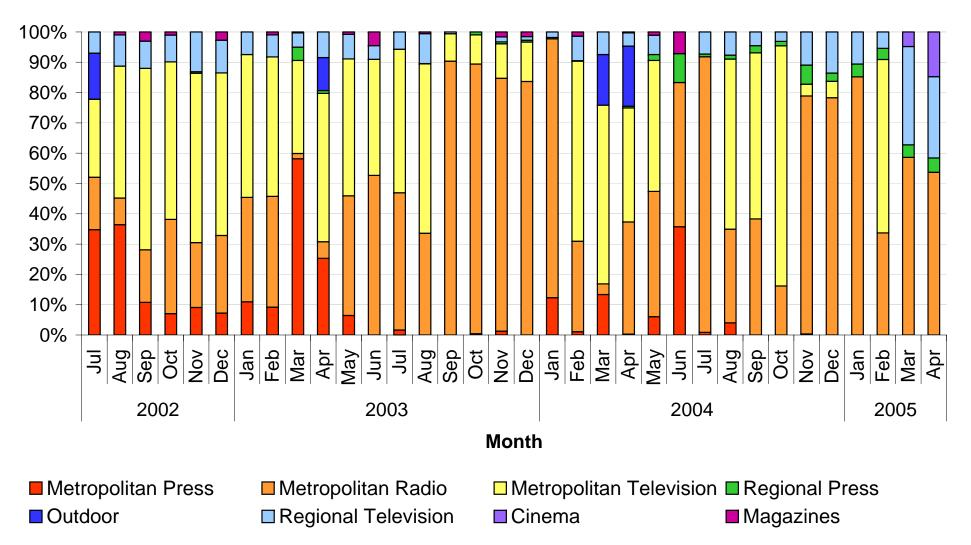


Historical media spend by category





Media spend mix by category





There are a range of other external factors which also need to be controlled for

- The level of activity in the market (i.e. market size)
- Seasonality
- Competitor activity



Approach

• A wide range of factors were tested simultaneously for their impact on lead volumes, including many out of MortgageCo's control

• We extracted detailed information from MortgageCo's systems including particulars relating to MortgageCo's historic media schedule and to each lead generated



There are a variety of potential measures of exposure to measure media response

- Spend
- Opportunities to see/hear
- Impacts
- Reach
- Frequency



Each media channel has its own variation for determining impacts

- Television TARPs
- Radio Listenership
- Press and Magazines Readership
- Online Impressions
- Cinema Cinema audiences
- Billboards RTA (and equivalent) traffic data
- Bus Panels Traffic data and relevant bus routing maps are helpful in estimating impacts for bus panels.

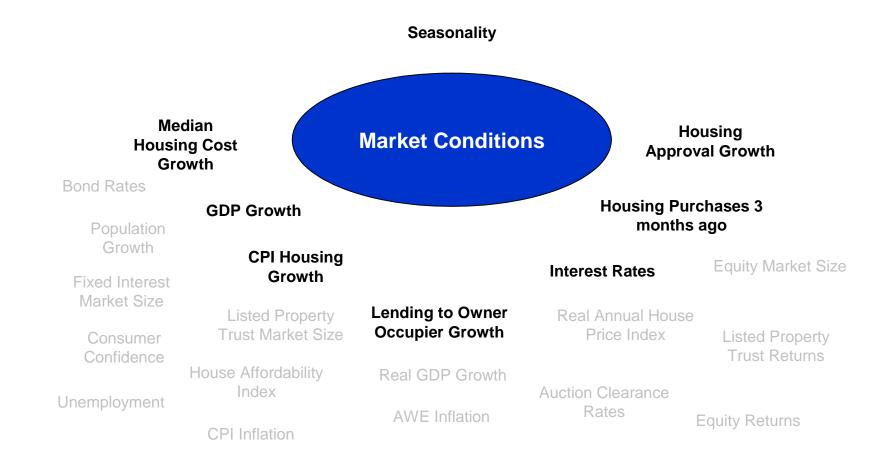


Media data collated for MortgageCo and each competitor

- Television
- Radio
- Press
- Community Press
- Magazines
- Online
- Cinema
- Outdoor

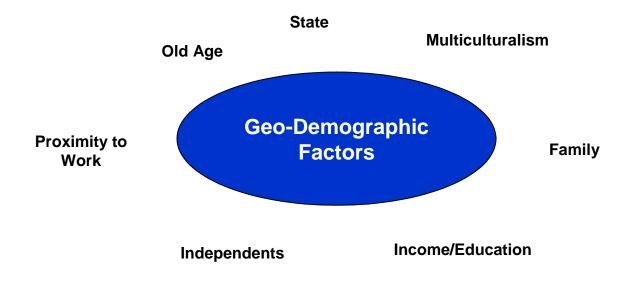


Market data – predicting market activity levels



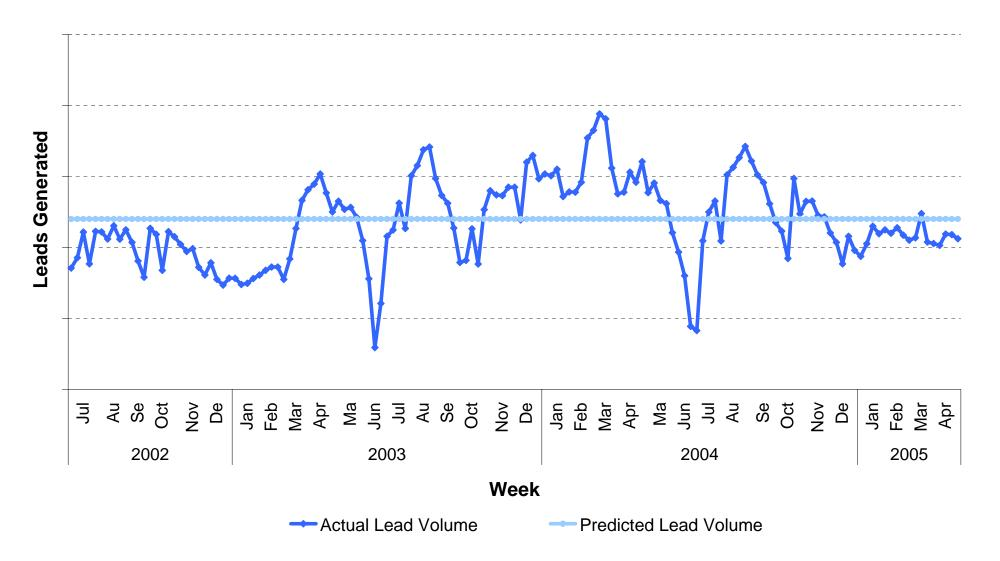


Geo-demographic data



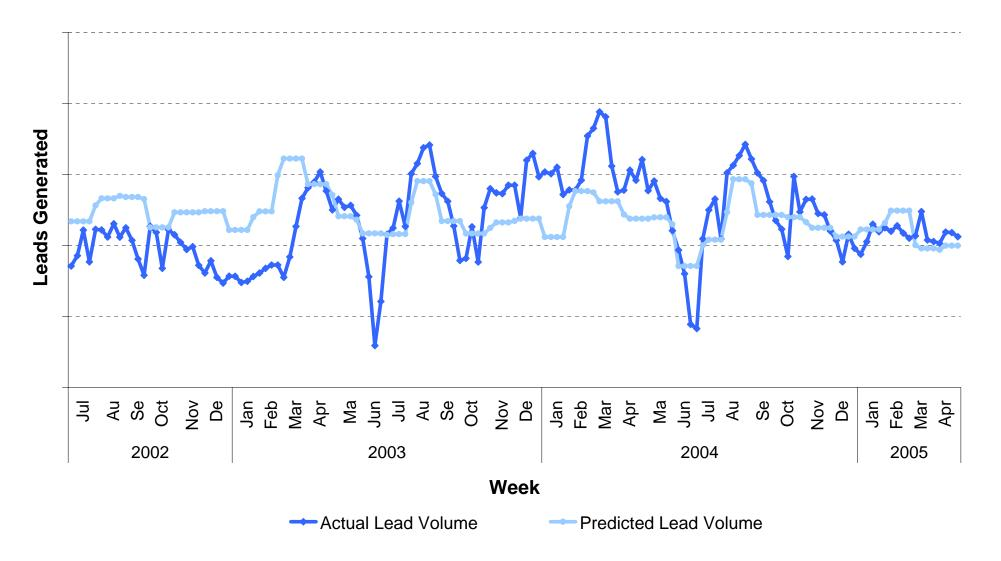


Model fitting – long term average



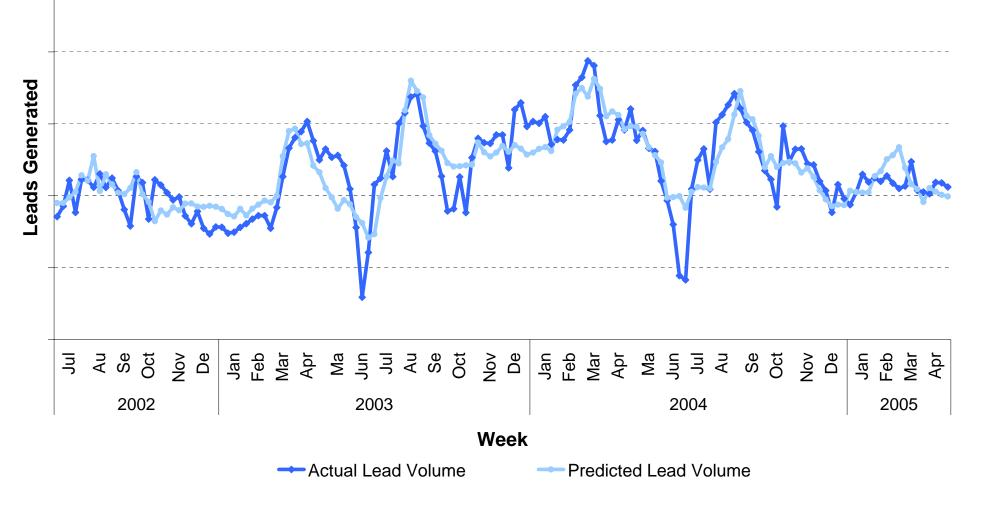


Model fitting – MortgageCo's spend only





Model fitting – MortgageCo and competitor exposures





Model testing

 The models developed were then tested rigorously against various hold-out samples and new data periods to ensure their predictive power



Scenario testing, simulation and optimisation

- Once the models proved to be predictive we were able to test a range of alternative media strategies prior to implementation
- The natural extension of scenario testing was to find the scenario which provided the optimal outcome for a given set of objectives and constraints

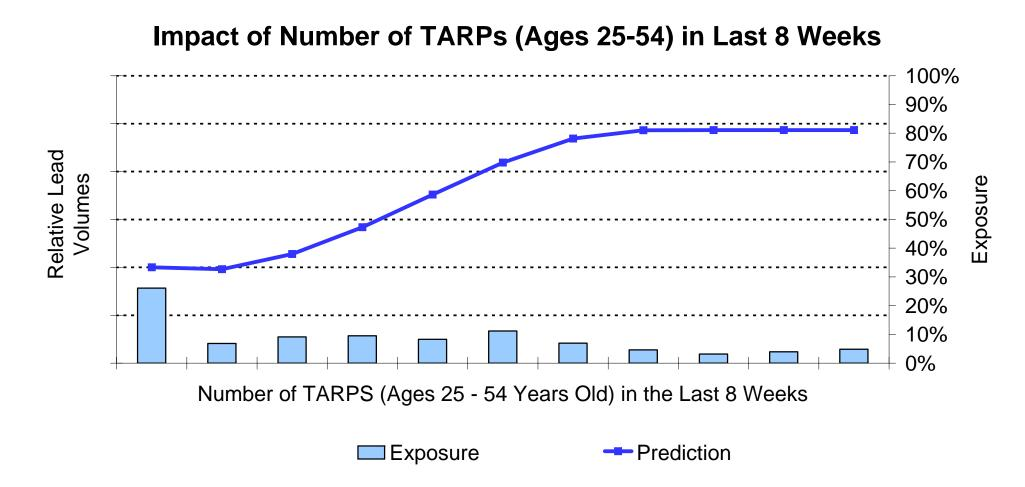


Modelling results

- Tested over 400 factors final models incl approx 30
- For commercial reasons will only show a subset of factors identified
- Results relate specifically to MortgageCo and will be different for other advertisers, products and industries



Television





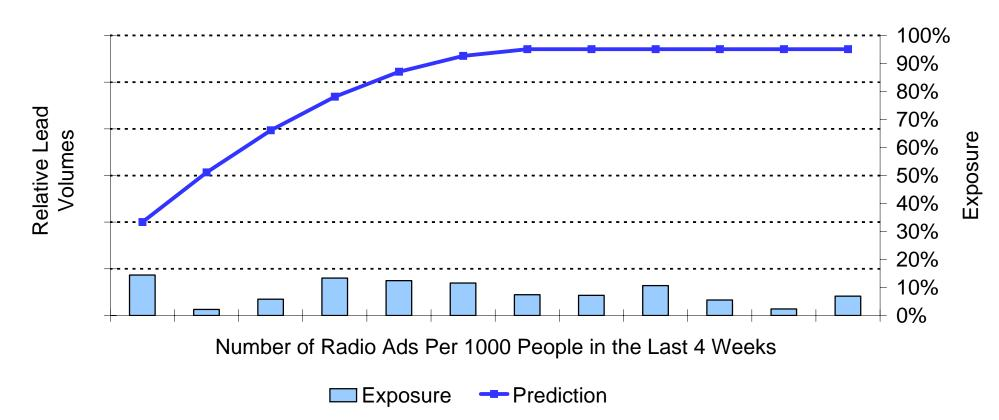
Plus a wide range of factors within television...

- Television Network
- Region
- Day Part
- Genre
- Day of the Week
- Duration of Advertisement
- Position in Break



Radio

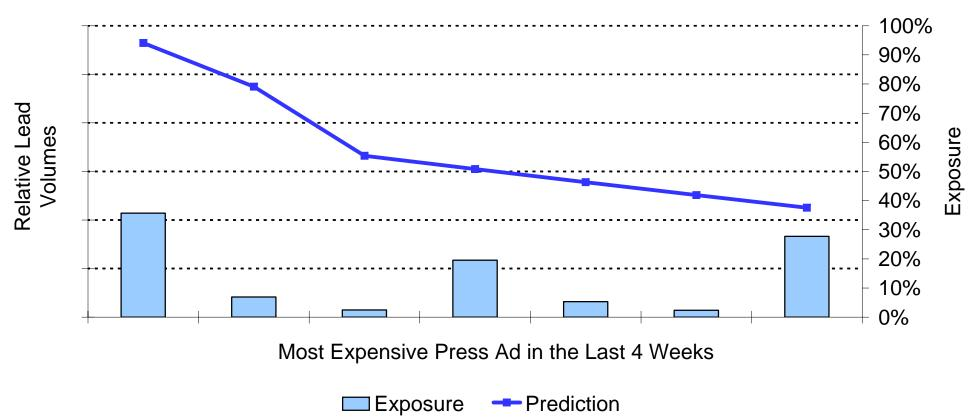
Impact of # Radio Ads per 1,000 People in the Last 4 Weeks





Press Ads

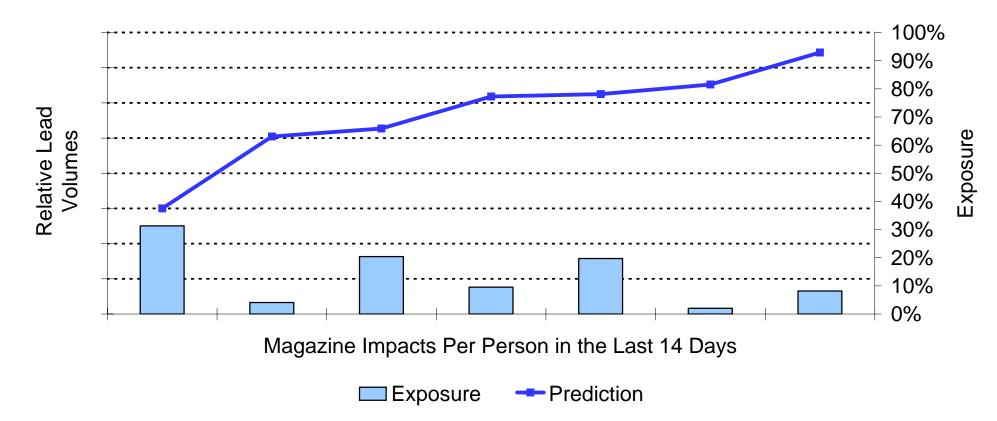
Impact of Most Expensive Press Ad in the Last 4 Weeks





Magazines

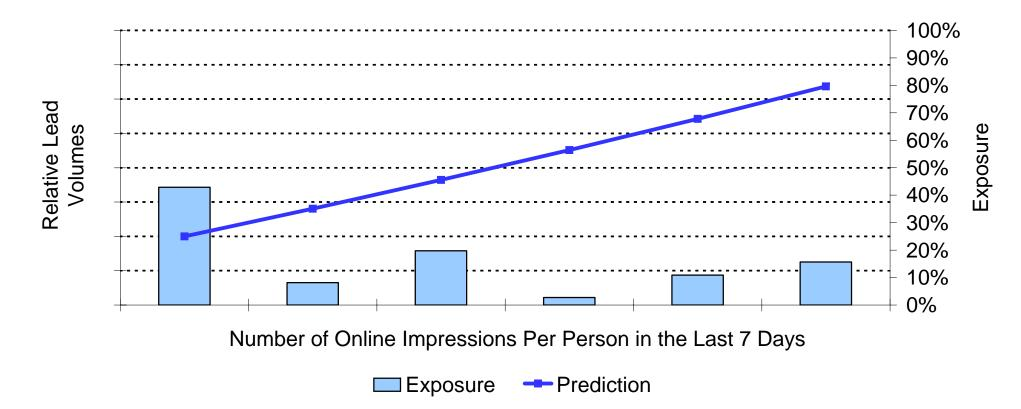
Impact of Magazine Impacts per Person in the Last 14 Days





Online

Impact of Online Impressions per Person in the Last 7 Days





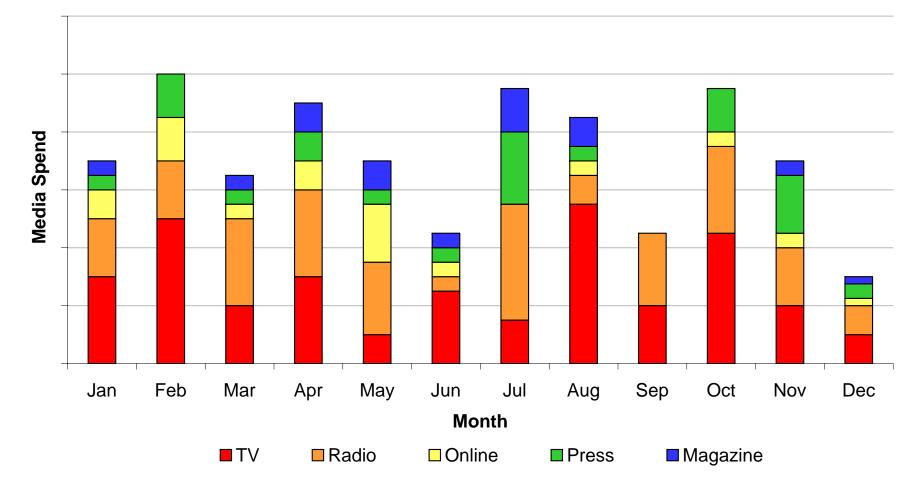
Model applications

- Strategic media allocation
- Tactical media allocation
- Optimising flighting patterns
- Negotiating media placements
- Determining supply-side strategies
- Measuring sales driven by brand



Strategic media allocation

Optimal Spend by Category by Month: Perth (Illustrative)



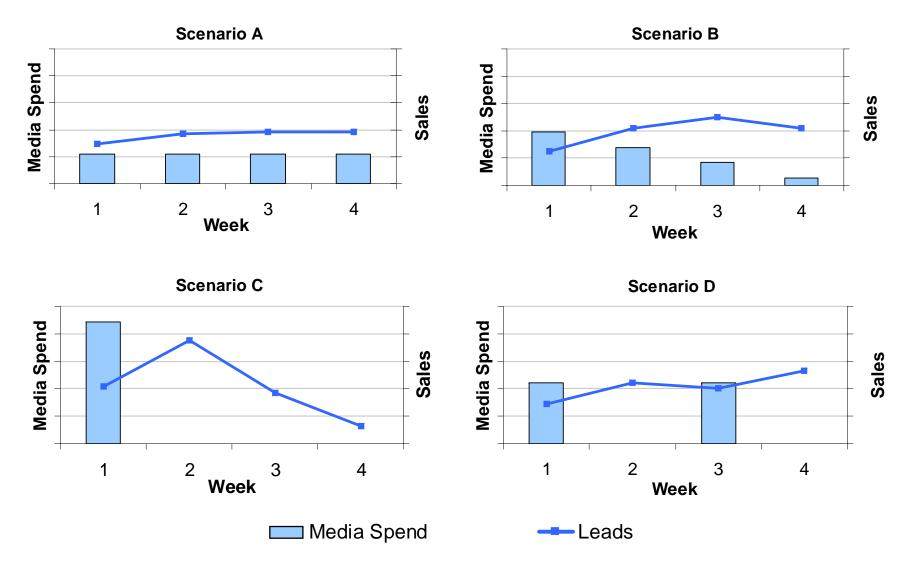


Tactical media allocation

- Certain mediums generate immediate responses whilst other mediums require sustained activities over a longer period before they generate significant lead volumes
- Understanding the 'response curve' of each medium in this way enables MortgageCo to choose the most appropriate media activities for short term tactical purposes



Optimising flighting patterns



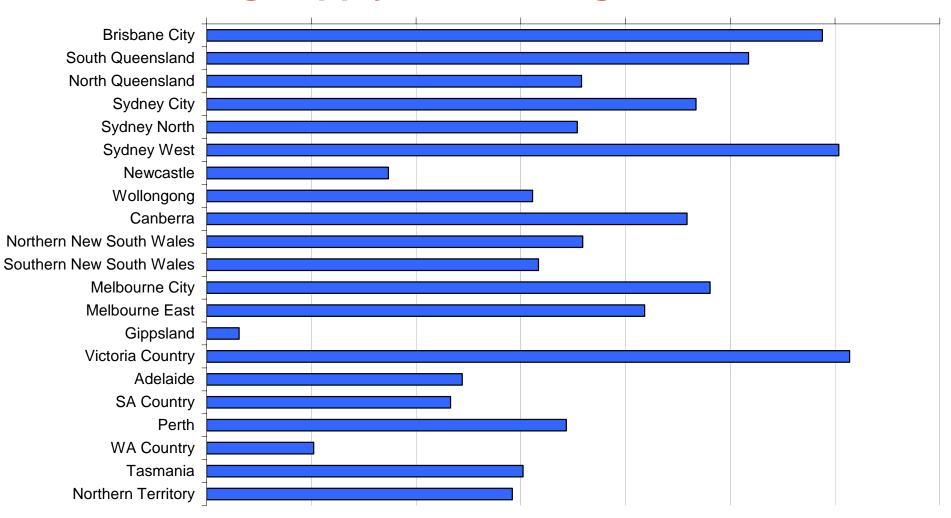


Negotiating media placements

- Knowing the impact of advertising with different media owners can give media buyers a significant advantage in their negotiating placement of advertisements
- In the case of MortgageCo we were able to identify which television networks provided the highest return on marketing investment in each region, enabling MortgageCo to use this information in the negotiation process if required

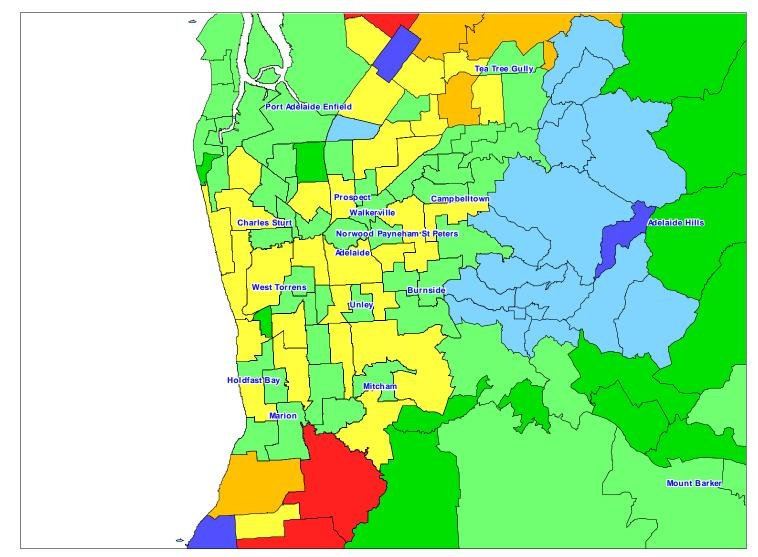


Determining supply side strategies





Determining supply side strategies





Measuring brand impact on sales

- By extracting the impact of media on short term sales, we are able to identify the volume of sales generated by the existing strength of the brand
- Allows us to effectively allocate and justify the cost of marketing activity between brand building for the long term, and short term sales activity



Conclusions

- Companies are increasingly evaluating every line of expenditure to drive down costs
- For those that do attempt to calculate ROI, the resulting metric is often seriously flawed

 By applying fundamental actuarial principles allowing us to understand the relationship between promotional activity and sales, we can help advertisers more efficiently allocate their budgets

 This promises to be a significant shift in thinking for an area relatively weak at evaluating performance, but perhaps one that is well overdue